



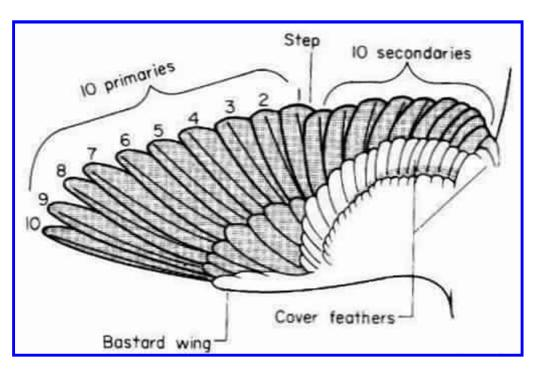
Seminario di Carmagnola (TO)

Museo di Storia Naturale, Cascina Vigna

## Moult of the Pallid Swift in the breeding period

Giovanni Boano, Irene Pellegrino, Marco Cucco g.boano@gmail.com

#### Feathers' moult in birds



#### **Feather's codes**

#### Stepwise Moult of Primaries

Stepwise primary moult is characterized by multiple waves that begin with proximal feathers and end with distal feathers





New feather

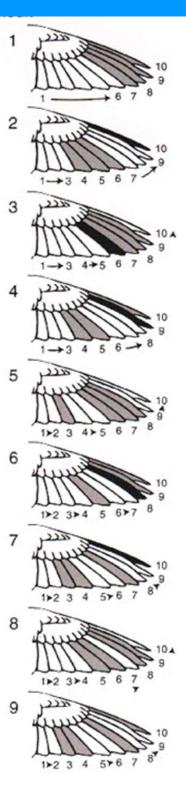


One-year-old feather



### Serveral moult patterns (an example here)


Note that moult 9 repeats moult 7



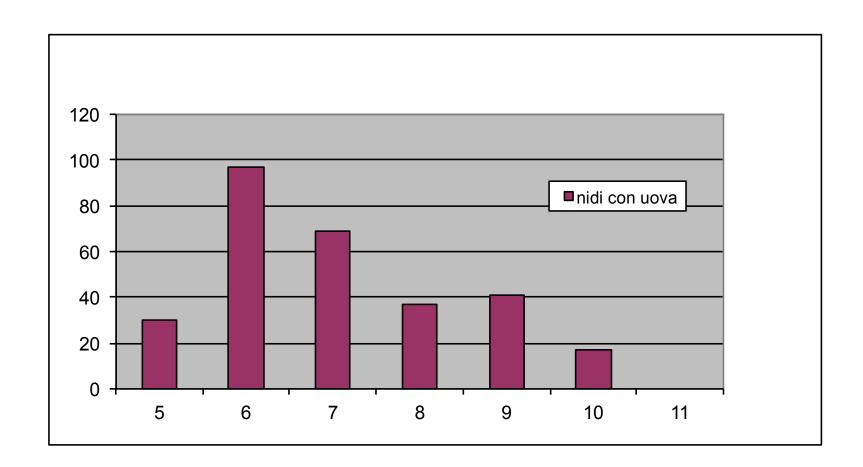
# In most bird species, moult does not occur during breeding



# However, in some species breeding and moult occur at the same time



# The Pallid Swift has a very long breeding season




**Months** 

# Several breeding adults begin their moult from mid-July




### In August, a typical adult wing looks like below



(numbers on the picture are moult scores)

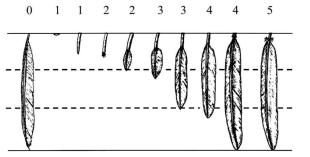
### Some individuals retain the 10', or 9' and 10', or the 8' primary.



Last moulted feather

#### **Moult scores**

#### **Moult score**



British Trust for Ornithology

### MOULT in Birds

H B Ginn & D S Melville

BTO GUIDE 19

Score using weight (energy index)

0000



#### **Moult score**

Max score = 27

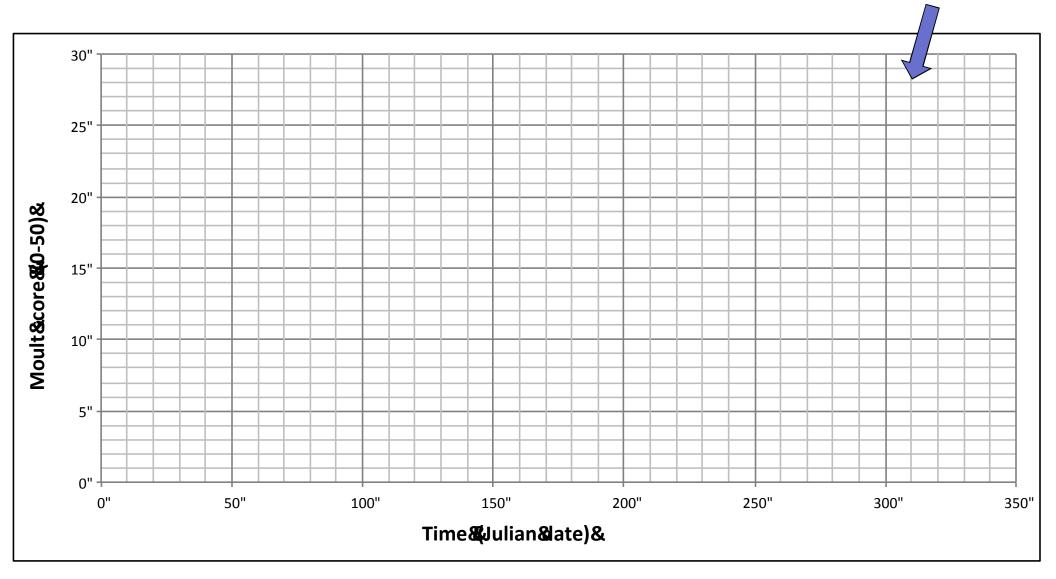
in North Italy

Moult not completed

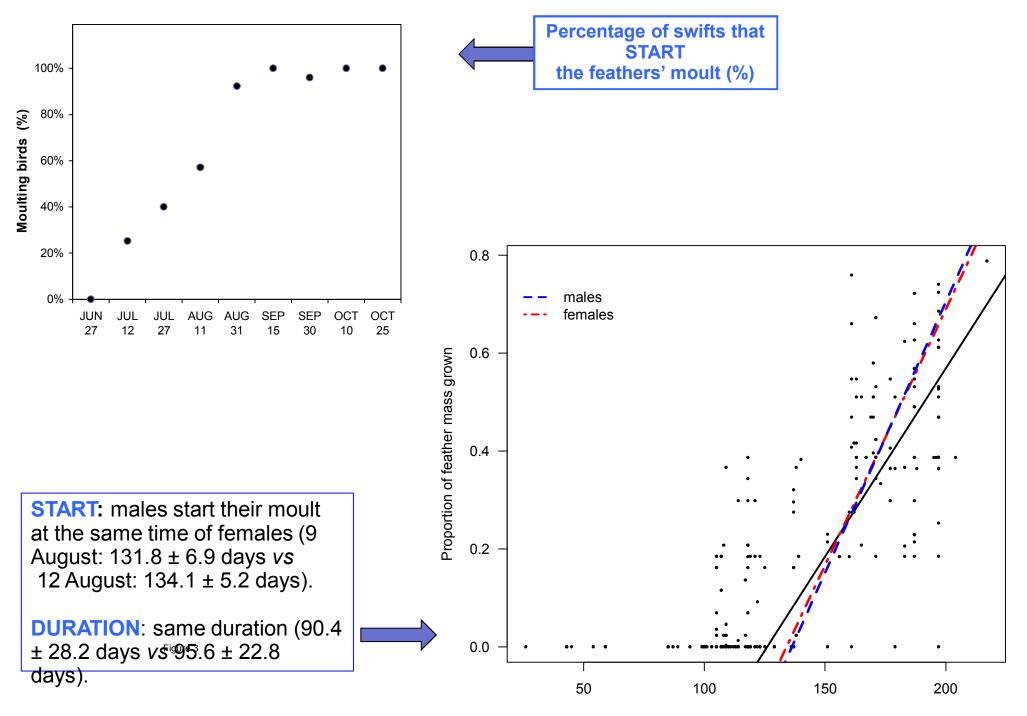
(score range = 0-50)

#### We sampled:

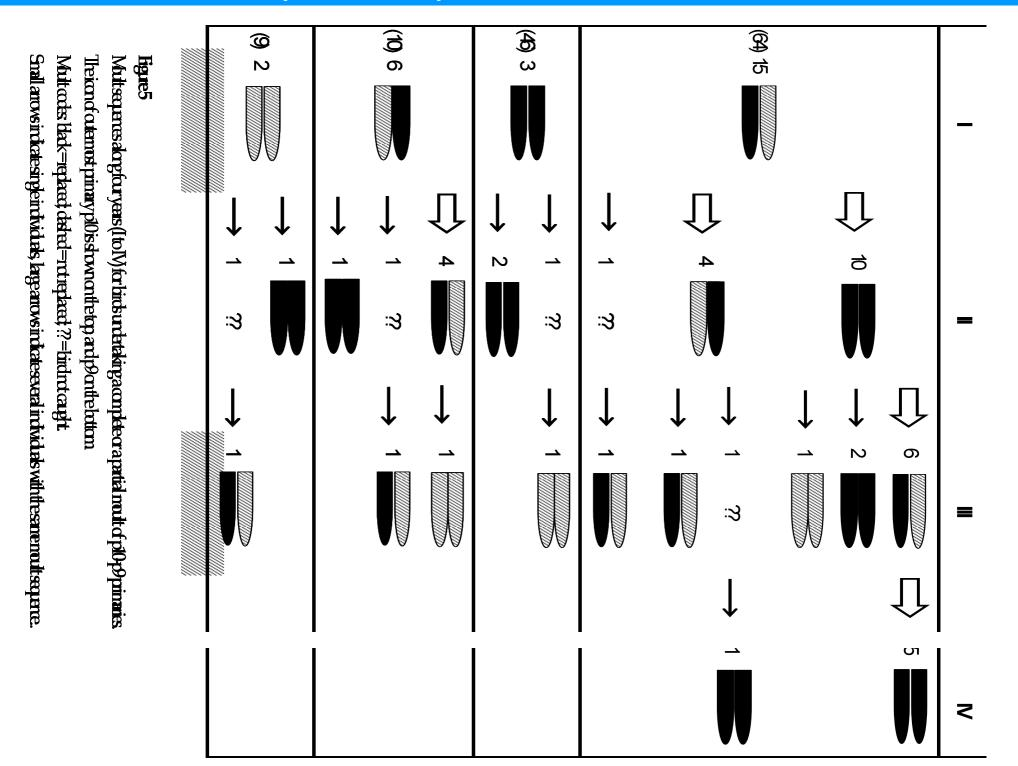
- 255 individuals (1983-2013) in Carmagnola
- 52 individuals (1989 e 1990) in Torino
- 45 individuals (2012-2013) from digital cameras.



#### **Development of the moult in NW Italy**



PENNE NON MUTATE: sequenze molto particolari – animali ricatturati in anni successivi



# Using high-quality photographs we are able to examine feathers of moulting swifts – no need to capture them !



### We examined several digital photos: no traces of old worn feathers among (2'cy) bangers!

